FORD TRANSIT & TRANSIT CONNECT CARGO VAN EQUIPMENT

Cargo Management Solutions for Commercial Vehicles

Make Your Cargo Van Work Ready

Ford Commercial Connection

TIME IS MONEY! GET ON THE ROAD WITH EVERYTHING YOU NEED!

Adrian Steel has all the storage products you need, and the distributor network to professionally install them. This catalog will help you set up your work van with the equipment you need to get the job done. Start with a partition to keep your cargo in the cargo area. Choose the shelving and modules for the curb and street side that fit your business needs. Or, choose a pre-designed trade package to start from. Then add the accessories you need to make your van more organized. Carry ladders or cargo on your roof? Check out the variety of ladder and utility racks available. The options are many, so if you don't know where to start contact your local Adrian Steel distributor for the expert advice you are looking for.

MAKE YOUR CARGO VAN WORK READY WITH THE FORD COMMERCIAL CONNECTION PROGRAM.

Get The Ultimate In Flexibility When You Take Upfit Assistance Cash And Apply It Towards Any Adrian Steel Upfit.

WHAT IS COMMERCIAL CONNECTION?

The Ford Commercial Connection Program is an incentive program designed specifically for business owners who use vehicles in the day-to-day operation of their business and not solely for transportation purposes. This incentive is available when you purchase or lease an eligible Ford Transit or Transit Connect.

SAVE TIME!

Don't go searching around town for the products you need for your Ford Cargo Van. Adrian Steel has a comprehensive line of cargo management solutions to get your van upfitted for your trade! You can leave the dealership with a cargo van that is ready to go to work!

COMMERCIAL EXPERTS!

Your Ford Dealership and Adrian Steel Distributor can guide you through the upfit process. Utilize their product expertise to get a complete, turn-key work vehicle.

PRODUCT FLEXIBILITY!

Create a work ready van, designed by you, for your specific cargo carrying needs! Organize the interior of your van to suit your trade with Adrian Steel's modular product line. Start with the essentials: a partition, shelving and a roof rack. Then get trade specific by adding drawer units, door kits, hook bars, floor drawers and more!

PROGRAM DETAILS

Consult your Ford dealer for complete program details. For more information, please contact your local Adrian Steel Distributor.

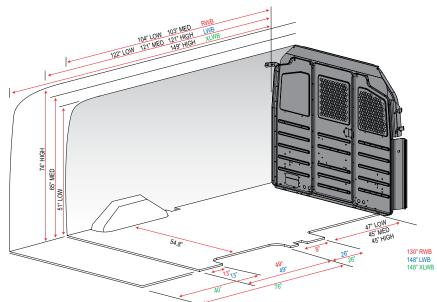
Visit *www.fordtoughtruck.com* for program details and timeframe. Program subject to change without notice.

2

Plan Your Van



2015 TRANSIT



ZONE 1 PARTITION

- Choose partition style: solid or perforated. Do you want a hinged door?
- Choose the standard or 3" setback wing kit and add accessories.

ZONES 2, 3, 4 CURBSIDE & STREETSIDE

- Use layout diagrams to determine the amount of space available.
- Choose from a variety of shelving units and modules that will best organize the tools and equipment you need to carry.
- Or, choose a Work Ready Upfit, complete with a trade specific, pre-designed interior and custom graphics package.

ZONE 5 ROOF

- What do you need to carry?
- Choose from LoadsRite, EZ-Load, Grip-Lock, and Utility racks.
- Add rack accessories including step ladder kits, ratchet straps, conduit carriers and more.

ZONE 6 VEHICLE GRAPHICS

- Stand out in the crowd!
- Vehicle graphics are the most cost effective form of advertising!

ADDITIONAL STORAGE

- Determine the space needed for specialty equipment.
- Add accessories to shelving and partition
- Hooks, drawers, files, screens, and more.

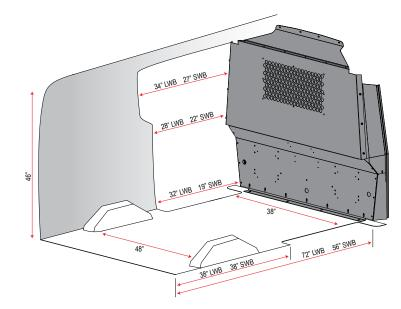
Need some help? Contact your local distributor! They can provide a wealth of information about utilizing the cargo space in your work van. Find your local distributor online at <u>adriansteel.com</u>.

All illustrations, photos and specifications in this publication are based on the latest product information available at the time of content approval.

The right is reserved to make changes at any time, without notice, in materials, specifications and models, and also to discontinue models.


AdrianSteel.com





Note: Dimensions for reference only. Measure your van or contact your distributor for your exact needs.

Transit



- S1 Solid S2 - Perforated Mounts behind driver seat.
- M1 Solid M2 - Perforated Center panel. Also available as a hinged door.
- C1 Solid C2 - Perforated Mounts behind passenger seat.

New **Roll Bar**

Compatible with

S-M-C SERIES PARTITIONS FOR TRANSIT VAN

- · Choose from solid or perforated panels.
- · Partition mounts behind the B-pillar allowing for maximum cab comfort.
- Compliant with Transit's safety features.
- · Center M panels can be fixed or hinged with a key-locking door. All hinged door partitions come standard with two 6" hinges, bulb seal and a slam latch. These features reduce vibration noise.
- The MEDIUM and HIGH ROOF Transit partition door has a 60" opening height.
- Partitions feature pre-drilled holes for adding accessories easily, and larger pass-through holes for routing wiring.
- The LOW ROOF Transit partition features a robust roll-bar design that allows it to be compliant with the Transit's safety features. It does not interfere with the side-curtain airbag system or seatbelts.
- Stamped steel panels on the LOW ROOF Transit reduce prod-• uct weight without sacrificing strength.



MODEL	DESCRIPTION	
LOW ROOF FIXED CENTER PANEL		
S1M1C1FSV	Solid panels	
S1M2C1FSV	Center panel perforated	
S1M2C2FSV	Center and Curb panels perforated	
S2M2C2FSV	All panels perforated	
LOW ROOF HINGED	O CENTER PANEL "DOOR"	
S1M1HC1FSV	Solid panels	
S1M2HC1FSV	Center panel perforated	
S1M2HC2FSV	Center and Curb panels perforated	
S2M2HC2FSV	All panels perforated	
MED/HIGH ROOF F	IXED CENTER PANEL	
S1M1C1PM	Solid panels	
S1M2C2PM	Center and Curb panels perforated	
MED/HIGH ROOF	IINGED CENTER PANEL "DOOR"	
S1M1HC1PM	Solid panels	
S1M2HC2PM	Center and Curb panels perforated	
PARTITION WING KIT	ſS	
WKC1FDTS	Low Roof Wing Kit	
WKC1FDTM	Medium Roof Wing Kit	
WKC1FDTH	High Roof Wing Kit	

Partitions are sold as panel kits and wing kits. Please see application chart to confirm the appropriate panel kit and wing kit for your vehicle.


Design!

Transit's air bag system.



Partitions

Transit Connect





STEEL PARTITION FOR TRANSIT CONNECT

The **P2TCS14** features all steel panels that safeguard the cab area against moving and shifting cargo. The recessed design allows for maximum adjustability of the front seats and provides storage space for a 6 foot step ladder in the back of the LWB Transit Connect. The perforated window allows for visibility of your cargo area and rear windows while the solid steel construction provides better climate control and sound deadening. The steel header and full perimeter wings provide optimal security. Fits 2014 and newer Transit Connect.




Partition Accessories



WIRE MESH PARTITION FOR TRANSIT CONNECT

The **P2TCFW14** provides maximum visability while safeguarding your van cab area against moving and shifting cargo. The recessed design allows for maximum adjustability of the front seats and provides storage space for a 6 foot step ladder in the back of the LWB Transit Connect. The **P2TCFW14** is lightweight and economical without sacrificing safety and security. Fits 2014 and newer Transit Connect.



Transit

TA1 Hook Bar 2" x 12" bar mounts to partition or shelving. Four welded hooks with 2" hanger opening.

Hinged Door Kit converts M-Series fixed center panel into hinged door with keyed slam latch. Includes two 6" hinges, bulb seal and a slam latch that reduce vibration noise. **PDK1**: low roof, **PDK2**: medium & high roof.

PA9 First Aid Box Tray secures first aid box. Measures: 11"W, 4-1/2"H, 3-1/8"D

PA7 Triangle Reflector Kit Includes reflector kit with metal pocket holder, I.C.C. approved.

PA8 1-A: 10-BC Fire Extinguisher is a rechargeable, 2-1/2 lb. dry chemical extinguisher. Stops Class A, B and C fires. Complete with charge gauge and mounting bracket.

PA10 Practice Holder Organizes paperwork. Measures: 12"W, 7"H, 5"D.

TH30 or **TH50 Refrigerant Tank Holder** holds 30lb. or 50lb. tank to partition or other vertical surface.

Partition Plexiglass Cover Panels (not shown) install over the perforations of the partition to help with climate control in the cab. Low roof: PA5-1: S & C panels, PA5-2: M panel. Med & High roof: PA5-SPR: M&C panels.



THE NEXT GENERATION OF CARGO MANAGEMENT SOLUTIONS

Tools, equipment and cargo come in all shapes and sizes and until now, there hasn't been a shelving unit that is **truly adjustable**. The ADseries is the first of it's kind where, with only a screwdriver, you can simply remove the front shelf bolts and move the shelf where you need it. Shelves can be adjusted in one inch increments and provide the most flexible shelving solution available.



TRULY ADJUSTABLE SHELVES

All you need is a phillips head screwdriver! The unique shelf design features rear shelf studs that lock the shelves in place and speed nut clips that allow you to attach bolt on easily! Simply remove two bolts from the speed nut clips at the front lip of the shelf, tilt the shelf upwards to disengage the rear studs, move the shelf to your desired location, insert the rear shelf studs, reattach the bolts and you're done!



ADAPTABLE INTERIOR

Everyone likes to set their work van up their own way. The ADseries allows you position the shelving where you need it. Exclusive to the ADseries, the unique rail system enables you to reposition the shelving along the rail, increasing the available space for trade specific equipment. All of this is done without removing bolts, plugging holes and redrilling the van! The 6" knock out of the stamped steel end panels (available for the Low Roof Transit) provides a 48" floor space to accommodate 4'x 8' sheet goods (up to 22 sheets of 1/4" drywall or a combination of thicknesses).



ADD ACCESSORIES

Businesses change over time and your van interior should be able to change with your needs. Plug and Play shelves have prepunched holes that allow adding storage solutions easily! ADseries dividers simply snap in place, drawer units and door kits simply bolt into place. Many Adrian Steel accessories can be added to the ADseries shelving with the rail adapter kits and end panel brackets.

MODEL	SIZE	DESCRIPTION
AD32FP	32"W x 46"H x 14"D	fits low roof Transit
AD44FP	44"W x 46"H x 14"D	fits low roof Transit
AD50FP	50"W x 46"H x 14"D	fits low roof Transit
AD1226TC14	26"W x 44"H x 12"D	fits 14-on Transit Connect
AD1426TC14	26"W x 44"H x 14"D	fits 14-on Transit Connect
AD1232TC14	32"W x 44"H x 12"D	fits 14-on Transit Connect
AD1432TC14	32"W x 44"H x 14"D	fits 14-on Transit Connect
RK130FTS	130"WB Rail Kit,	Transit 130" WB, low roof
RK148FTS	148"WB Rail Kit	Transit 148" WB, low roof
RK130FTM	130"WB Rail Kit	Transit 130" WB, med roof
RK148FTM	148"WB Rail Kit	Transit 148"WB, med/high roof
RK148FTHE	148"WB Rail Kit	Transit 148"EXT WB, high roof
RKTC14	Short Rail Kit	fits 14-on Tr. Connect SWB, LWB
RKDTC14	Long Rail Kit	fits 14-on Tr. Connect LWB
		fits 14-on Ir. Connect LWB

Note: Rails are not included with the shelf units. Rail kits must be ordered separately.

- Note: Shelves have the following weight ratings: • Shelves positioned with the shelf lip facing up have a rating of 100 lbs.
 - per shelf evenly distributed. Shelves positioned with the shelf lip facing down have a rating of 200
 - lbs. per shelf evenly distributed.

MODEL	SIZE/DESCRIPTION
DV14C1	Divider for ADseries shelf/Single
DV14C8	Divider for ADseries shelf/8 Pack
DV12	Divider for HAD top shelf/Single
DV14	Divider for HAD bottom shelf/Single
DK26TC	8"x 24" Door Kit/12" shelf TC
DK32TC	10"x 30" Door Kit/12" shelf TC
DK3008	8" High Door Kit/HAD3259/14" shelf TC
DK3010	10" High Door Kit/HAD3259/14" shelf TC
DK4208	8" High Door Kit/HAD4459
DK4210	10" High Door Kit/HAD4459
DK4808	8″ High Door Kit/HAD5059
DK4810	10" High Door Kit/HAD5059
BRK14EPS	End Panel Bracket To Add on Accessories
RKA1	Rail Kit Adapter/See list at right
RKA3	Rail Kit Adapter3/See list at right
RKA4	Rail Kit Adapter4/See list at right
RKABRK1	Rail Kit Adapter/End Panel Bracket/See list
RKABRK2	Rail Kit Adapter/17A
RKAWTR	Rail Kit Adapter/Welded Tank Racks
RKA919	Rail Kit Adapter/#9, #19, #919 Drawer Units
35325-G	32" Long Shelf
35327-G	44" Long Shelf
35328-G	50" Long Shelf

RKA1 – Rail Adapter Kit1 Use with: CB2, CB3, CB4 (uses 2)

RKA3 – Rail Adapter Kit3 Use with: #1, #12, #2, #8, DC Units, 17A, CRH2, TA19, TA5

RKA4 – Rail Adapter Kit4 Use with: CL1446D/R, #40, KDRH2, KD Shelving Units, #33, #3, #33W, JD Shelving

BRK14EPS – ADseries end panel accessory attachment bracket. Use with: 17A, CB5, 43, TA19, TA20, WRH5, UH10/25/50, PA9, PA8, ACT3/4, PA11, AGSCH2, PA7, TH30, TH50, TA5

RKABRK1 – Used with TA19, TA20, TA5

ĥ

Transit Medium & High Roof



HAD SHELVING FOR MEDIUM & HIGH ROOF TRANSIT

The **HAD shelving units** feature two ADseries adjustable shelves in the center of the shelf unit. These two shelves feature a 2" lip and, with only a screwdriver, can be adjusted up or down on one inch increments. Includes two steel back panels and shelves have pre-drilled holes for adding dividers, drawer units and other plug and play accessories. Must be installed with a Rail Kit. See page 6 for the appropriate Rail Kit.

MODEL	OVERALL SIZE
HAD3259	32″ x 59″ x 14″
HAD4459	44" x 59" x 14"
HAD5059	50″ x 59″ x 14″
-	



HD SHELVING FOR MEDIUM & HIGH ROOF TRANSIT

The **HD shelving units** feature KD adjustable shelves. The top and bottom shelf feature a 2" lip, the center two shelves feature a 4" lip. Each shelf can be adjusted up or down on one inch increments.

MODEL	OVERALL SIZE
HD3259	32" x 59" x 14"
HD4459	44" x 59" x 14"
HD5059	50″ x 59″ x 14″



Transit Low Roof

WELDED SHELVING FOR LOW ROOF TRANSIT

The 44 Series Welded Shelving feature welded shelves, back panels and end panels. These fully welded shelf units allow for greater weight capacity and reduce cargo noise. Configure your Transit to your specific needs with drawer units, dividers and removable bins to customize your setup.



ACCESSORIES FOR WELDED SHELVING

Upgrade the 44 Series with Dividers, DC Drawer Units, Lock & Latch drawer units, Door Kits and our popular #28 Blue Bins!

Plug & Play units – add accessories in minutes!











ACCESSORIES

MODEL	DESCRIPTION
DV44U1	Top shelf divider (single)
DV44U4	Top shelf divider kit (4 pack)
DV44U	Top shelf divider kit (8 pack)
DV44L1	Lower shelf divider (single)
DV44L4	Lower shelf divider (4 pack)
DK532	Door kit for 44 series shelving, 4432
DK544	Door kit for 44 series shelving, 4442
DK550	Door kit for 44 series shelving, 4450
28	Plastic Blue Bin

DRAWER COMPONENT SHELVES

- Create customized shelving modules with drawer component shelves.
- Built to bolt onto the DC6 and DC12, these shelves can provide additional storage space.
- The shelves are available in 18", 24" and 36" wide configurations.
- Feature a 1" shelf lip.

MODEL	DESCRIPTION	SHELF SIZE
SF11218DC	18" wide DC Shelf	12″D x 18″W
SF11224DC	24" wide DC Shelf	12″D x 24″W
SF11236DC	36" wide DC Shelf	12″D x 36″W



1-800-677-2726

Transit Low Roof

STORAGE MODULES ARE USEFUL COMBINATIONS OF SHELVING AND STORAGE.

When you need a variety of parts and tools to do the job, it is essential that you have them organized and easily accessible. Offering a variety of storage and workbench combinations, Adrian Steel Modules are the key to efficiency when working out of your van.

MD507 DRAWER RACK MODULE

MD507 INCLUDES:

9 Four Drawer Shallow 18 Utility Shelf 19 Two Drawer Medium 40 Wheelwell Cover Cabinet 43 Three Shelf Catalog File

42"W x 46.5"H x 14"D



MD506 DRAWER CABINET MODULE

MD506 INCLUDES:

9	Four Drawer Shallow
12	Shelf Cabinet (2)
19	Two Drawer Medium
40	Wheelwell Cover Cabinet
43	Three Shelf Catalog File

42"W x 46.5"H x 14"D



DRAWER RACK BIN MODULE

MD534 INCLUDES:

MD534

9	Four Drawer Shallow
12	Shelf Cabinet (2)
19	Two Drawer Medium
33WB	Shelf Rack w/Bins
40	Wheelwell Cover Cabinet
43	Three Shelf Catalog File

52"W x 46.5"H x 14"D





MD508 WORKBENCH MODULE MD508 INCLUDES:

MD508 INCLUDES:		
9	Four Drawer Shallow	
19	Two Drawer Medium	
40	Wheelwell Cover Cabinet	
54	Workbench	

42"W x 26"H x 14/18"D



MD509 WORKBENCH MODULE MD509 INCLUDES:

10103	NOT INCLODED.
8	Three Drawer Medium (2)
40	Wheelwell Cover Cabinet
54	Workbench
CB2	Two Book File
42//W x 21//U x 14/10//D	

42"W x 31"H x 14/18"D

WORKBENCH MODULE FOR LOW, MEDIUM & HIGH ROOF

The MD608 Workbench Module features 84" of work top surface perfect for any mobile workshop. Shown with optional 17A Catalog File and floor Rail Kit. See package 5274TL.

MD608 INCLUDES:

KMB36	36" Key Machine Base
54	Workbench (2)
9	Four Drawer Shallow (2)
19	Two Drawer Medium (2)
40	Wheelwell Cover Cabinet
14	Step Stool

Storage Modules are designed to fit over wheelwells of the low roof Transit van. Shelving and Modules must be installed on a Rail Kit. See page 6 for the appropriate Rail Kit.

Visit AdrianSteel.com to see more Storage Modules.



AdrianSteel.com

SPECIFIC JOBS DEMAND SPECIFIC STORAGE SOLUTIONS.

Cabinet and Drawer Modules provide secure storage for large and small tools and parts. The modular design allows you to get what you need now and the ability to add more when you need it. Whatever the job demands, Adrian has the storage solutions to transport your gear safely and securely.





Vented gas storage solutions

TANK CABINETS

- Provide vented storage for Propane, Mapp gas or CO2 tanks.
- Cabinets feature a full door gasket with two snap latches for positive door closure.
- Interior cabinet cradle and retaining straps (foam yokes for TA19) secure tanks and prevent movement.
- Floor vent and tubing are included for exhausting fumes.
- Propane cabinets store 20, 30 or 40 lb. tanks. •

Available in 12" and 18" front to rear lengths

Mapp Gas Cabinets store • MODEL DESCRIPTION CABINET SIZE 6 1/2" diameter tanks. 14-3/4"W x 36"H x 13"D **TA18 Propane Cabinet** CO2 Tank Cabinets store 20 lb. TA19 C02 Tank Cabinet 13"W x 32"H x 12-1/2"D cvlinders. TA20 Mapp Gas Cabinet 14"W x 26"H x 8"D



Folding T handles don't stick out into aisles.



1A





Feature locking recessed tee-handles for secure storage and receive a durable • gray powder coat finish.

SHELF CABINETS

•

Cabinets feature an open side and can be combined for side-by-side use holding items up to 35" long.

Can be used free standing or stacked with our lockable drawer units.

- Optional end panel can be added to close off side when required. •
- Include an adjustable shelf that can be removed •
- Cabinets provide a solid surface to stack modular drawers, cabinets and bins. •

MODEL	DESCRIPTION	CABINET SIZE
1	Shelf Cabinet	18"W x 22"H x 18"L
12	Shelf Cabinet Open Side	18"W x 22"H x 12"L
1A	Optional Shelf	No. 1
12A	Optional End Panel	No.12

40 WHEEL WELL COVER CABINET

- Wheel well cover cabinets are designed with an open back and bottom.
- Serves as an enclosure for rear wheel wells.
- Provides a solid surface to stack modular drawers, cabinets and bins.
- Cabinets come with locking recessed tee-handles for secure storage.
- Finished with a durable gray powder coat finish.
- Cabinet size 42"W x 12.5"H x 14"L

CABINET LOCKERS

- Full-door Lockers feature a 46" high storage space with 3 removable shelves.
- Short-door Lockers feature a 33" high storage area and with 2 removable shelves. •
- Locker doors are reversible for flexibility and feature locked recessed T-handles for security.
- Cabinet Lockers taper from 14" to 12" from front to back in depth at top and bottom to maximize aisle space.

MODEL	DESCRIPTION	CABINET SIZE
CL1446R	Cabinet Locker Full Door	18"W x 46"H x 14"D
CL1446D	Cabinet Locker Short Door	18"W x 46"H x 14"D

Drawer Modules




2.5" deep drawers come with ABS divided and removable trays perfect for small parts.

DRAWER UNITS – LOCK 'N LATCH SYSTEM

- Our exclusive Lock 'n Latch system provides a choice of drawers open, drawers retained or drawers locked position.
- Drawers are made of an engineered composite material for durability with heavy-duty drawer glides for support and smoother drawer operation.
- The new drawer glides significantly increase the ease of use when opening and closing the drawer units. They all but eliminate the rattle noise of the drawers when the driving the vehicle.
- Drawers and glides can be repositioned within cabinet for increased flexibility.
- Divide 5" deep drawers into compartments using optional metal "egg crate" dividers.





Latched & Latched & Locked Unlocked

Drawers Drawers Unlatched Open

MODEL	DESCRIPTION	DRAWER SIZE (QTY.)
19	2 Drawer Medium	16"W x 5"D x 11-1/2"L (2)
919	3 Drawer Combo	16"W x 2-1/2"D x 11-1/2"L (2)
	5 Drawer Combo	16"W x 5"D x 11-1/2"L (1)
9	4 Drawer Shallow	16"W x 2-1/2"D x 11-1/2"L (4)
27	Divider Kit	19 or 919 Drawer (1)

Steel outer cabinet measures 18"W x 12"H x 12"L.



DRAWER COMPONENTS

HEAVY DUTY GLIDES!

- Organize small parts with our flexible and rugged composite Drawer Components.
- Drawer retention stops prevent drawers from opening while the vehicle is in transit.
- Made of a hi-impact polymer for a guiet operation.
- Each drawer comes with 2 dividers and 7 divider slots.
- Interlocking feature allows up to 2 units stacked vertically or multiple units horizontally.
- Choose from Adrian Steel's pre-configured drawer systems or create your own drawer system from the base models.

MODEL	DESCRIPTION	OVERALL SIZE
DC6	Base 3 drawer narrow model	6"W x 12"H x 12"D
DC12	Base 3 drawer wide model	12"W x 12"H x 12"D
DS06212V	Drawer System (2) DC12's	12"W x 24"H x 12"D
DS36012H Drawer System (3) DC6's		18"W x 12"H x 12"D
DS46012	Drawer System (4) DC6's	12"W x 24"H x 12"D
5lb. weight capacity per drawer.		

DRAWER UNITS – LOCKING HINGE AND HASP

- Drawers are welded and have reinforced drawer slides for strength.
- Can be locked with a padlock (not included) for security.
- Divide drawers with optional metal "egg crate" dividers.

MODEL	DESCRIPTION	DRAWER SIZE (QTY.)
8	3 Drawer Medium	16"W x 5"D x 11-1/2"L (3)
2	4 Drawer Medium	16"W x 5"D x 17-1/2"(4)
25	Divider Kit	No. 2 Drawer (1)
26	Divider Kit	No. 8 Drawer (1)



26

TOTE TRAYS AND CASES

- Take small parts and tools right to the job site with removable tote trays and cases.
- Totes are available in both steel tray and poly case designs.
- Steel tote trays feature fold-down carry handles and four large storage compartments with adjustable dividers.
- Poly tote cases offer a see-through lid with latches to prevent spilling, four large compartments and twelve adjustable dividers.
- Trays and cases store in a 19.75"W x 20-1/8"H x 13-3/8"L modular rack that can be stacked or floor mounted.

MODEL	DESCRIPTION	TOTE STYLE (QTY.)
SPT-4	Combo Totes and Rack	Steel Trays (2) Poly Cases (2)
SPT-4P	Poly Totes and Rack	Poly Cases (4)
SPT-4S	Steel Totes and Rack	Steel Trays (4)
SPT-S	Additional Steel Tray	18.5"W x 3"D x 12.5"L
SPT-P	Additional Poly Tote	18.5"W x 3"D x 12.5"L

#2 Cabinet Size 18"W x 24"H x 18"L

#8 Cabinet Size

18"W x 18"H x 12"L

A DRIVER DATA FILE KEEPS ELECTRONICS SECURE AND OUT OF SIGHT.

Designed to be mounted in the cab, between the front seats.



Driver Data File for Ford Transit


- Stores valuable tools, electronics and paperwork out of sight.
- The rugged steel construction will provide many years of service.
- The hinged worktop features a key locking paddle handle to keep contents secure.
- The convenient lid mounted clip holds papers in place on the writing surface.
- Built in cable/wire pass-throughs allow for electronics to be powered while inside the box.
- Data Files mount securely to the vehicle floor, and can be removed for service.
- Add **DDFE6HF File Holder Bracket Kit** to store hanging file folders in the Data File.

DDFEFDT Driver Data File 6.7" W, 18.3"H, 22.3"D

Fits Ford Transit

ALUMINUM LOCK BOX

- Stores valuable tools and paperwork.
- Gas shock safely opens and closes the large lid.
- The large lock will accommodate a padlock or hockey puck style lock (not included.)
- Designed to mount on the van floor facing out the side or rear doors.
- Aluminum construction with powder coat black paint.



LITERATURE FILES



1: CB5 Five Slot Literature Holder Mount on partition or other vertical surface. 2-1/2" deep pockets. Overall size: 12"W, 24"H, 2-1/2"D. 2: CB7 Seven Slot Literature Holder Mount on partition or other vertical surface. 6-3/4" deep pockets. Overall size: 14-3/4"W, 28-7/8"H, 7"D.

3: 17A Six Shelf Catalog File Designed for catalogs but also serves to store a variety of materials between the 3" shelf spacings. Overall size: 11"W, 24"H, 12"D.

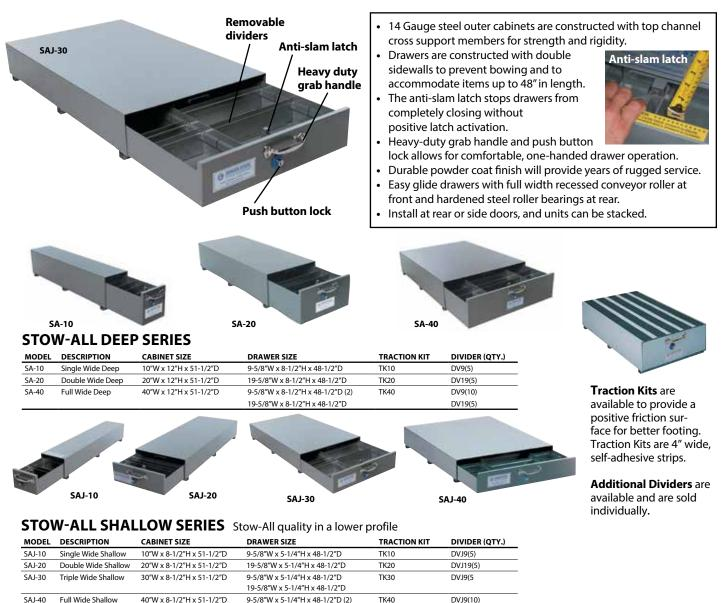
4: 43 Three Shelf Catalog File Fits in narrow spaces. It has three tilted shelves. Perfect for binders and catalogs. Overall size: 6" W, 34" H, 12" D.

5: BH4 Four Slot Binder Holder Designed to mount on partition or almost any vertical surface. Excellent for binders. Each pocket is 2 1/2" deep. Overall size: 12-3/4" W, 19-1/2" H, 2-1/2" D.

6: CB2 Two Book File Mounts on the floor between front seats and partition. Holds folders 12"H x 10-1/2"D. Overall size: 6"W, 14"H, 12"D. **7: CB3 Three Book File** Mounts on cabinet tops or on the floor. Multiple units can be flush-mounted. Holds folders 12"H x 10-1/2"D. Overall size: 10-3/4"W, 14"H, 12"D.

8: CB4 Utility Storage Box Stores a variety of printed material. Also suitable for keeping tools, safety glasses, gloves and other items. Hinged lid. Overall size: 12"W, 12"H, 14"D.

ADRIAN'S STOW-ALL IS THE FINEST FLOOR STORAGE UNIT YOU CAN BUY.



ALUMINUM FLOOR DRAWERS

- Adrian Steel exclusive Anti-Slam latch keeps drawer from closing without positive latch activation. The only aluminum drawer in the industry with this feature!
- An automotive grade lock keeps expensive cargo secure and the adjustable divider helps keep contents segmented.
- The integral latch keeps the drawer open when you are on an incline and closed when you're done!
- Heavy duty grab handles and ball bearing slides allow the drawer to open and close with ease.
- Can be stacked to utilize large cubic storage areas.
- 24" deep units have a weight capacity of 350 lbs. and the 36" deep have a 325 lb. weight capacity.

AFD181236 weight 52lbs.

18"



AFD241236

weight 60lbs.

AdrianSteel.com

ADRIAN'S BLUE BIN SYSTEM IS PERFECT FOR VISUAL INVENTORY MANAGEMENT.

- 6" and 12" bins maximize the ADseries shelf space.
- The innovative rail system locks the bins in place on the shelf.
- The bins can nest on top of each other when at the job site or in the warehouse getting filled to go.
- Add a label to the front so you can find parts quickly
- Each bin can accommodate one optional divider.

Order our predefined bin systems or create your own configuration of bins. Please note that the bins and the rail are a system. To obtain all the features listed above, both must be ordered.





DESCRIPTION
6″ Blue Bin
12″ Blue Bin
Divider
Bin System: 3-6" & 2-12" bins w/rail
Bin System: 7-6" bins with rail
26" Retention rail
23" Retention rail
44" Retention rail
50" Retention rail

BURCO S-SERIES GLASS RACKS FIT THE FORD TRANSIT AND ARE ADAPTABLE TO YOUR NEEDS.



prco

The 45047 Burco Glass Rack accommodates up to 11 windshields. Designed for modern windshields with six 14.5" and six 23.5" divider posts. The glass rack can transport both taller windshields and smaller glass panels safely and are ideal for loading and unloading glass from the top or side. Each post is surrounded with a protective foam cover and a twist and lock top to keep your glass safe and secure. Fits Ford Transit.

SAFELY TRANSPORT REFRIGERANT TANKS IN AN ADRIAN STEEL TANK RACK.



Vertically carry 30-lb. and 50-lb. refrigerant tanks securely in your van. Tank Racks can be installed for easy access from the side or rear van doors. Racks feature 14-gauge tubular steel frames welded for strength with sloped cradles and nylon straps. The optional **WTRTRAY** provides a storage area mounted on top of the welded tank racks.* The tray can be mounted to any size tubular tank rack.

MODEL	DESCRIPTION
WTR130250	(1) 30 lb & (2) 50 lb tanks
WTR230150	(2) 30 lb & (1) 50 lb tanks
WTR330	(3) 30 lb tanks
WTR350	(3) 50 lb tanks
WTR430	(4) 30 lb tanks

*Please confirm the location of the tank rack and tray, some interior locations will not accommodate the tray due to the contour of the vehicle.



4 📵 ADRIAN STEEL





1: DST21 Door Storage Tray offers convenient access to parts and tools. Overall size: 20" W, 4" D, 8" H

2: Aerosol Can Tray secure cans for easy access.

ACT3 - 3 Can Tray Overall size: 11-3/4" W, 4" D, 6-3/4" H

ACT4 - 4 Can Tray Overall size: 15-7/16" W, 4" D, 6-3/4" H

3: 14 Step Stool has a wide base and is 12" high. Stool can be used with a workbench or as an auxiliary step. Top measures 10" x 20" One size. **4: TA2 Hard Hat Holder** secures hat to partition or shelving.

5: VMA36 Vise Mount Assembly is floor mounted and telescopes out beyond side or rear cargo doors when fully opened. Measures 36" closed and 60" open.

6: Touch-Up Paint in spray cans match Steel-Cote[®] finish. Three colors: **STP12G** - Gray **STP12W** - White **STP12B** - Black

7: Door Tray comes with two dividers and has optional lid for containment.

DT21 - Door Tray Overall size: 18" W, 4" D, 4" H

DTL21 - Door Tray Lid for DT21 only

DTWL21 - Door Tray with Lid Overall size: 20" W, 4" D, 4" H

8: Hooks organize a variety of cargo in easy-to-access locations.

UH10 - 1" hook

UH25 - 2.5" hook

UH50 - 5″ hook

TA1 - Four hook bar

9: Parts Tray features a 2" deep shelf lip. Can be mounted to cabinet and drawer modules for added top storage.

4A - Parts Tray Overall size: 36" W, 12" D, 2" H

4B - Parts Tray Overall size: 18" W, 12" D, 2" H



Wire Window Screens add security to cargo area windows. Contoured to fit the window and feature a non-glare gray powder coat finish.

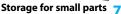
60-134 Transit Low Roof, Curbside Rear Door 60-135 Transit Low Roof, Streetside Rear Door 60-138 Transit Low Roof, Curbside Sliding Door 60-140 Transit Low Roof, Curbside Hinged 60 Door 60-141 Transit Low Roof, Curbside Hinged 40 Door 60-TRLHDRD Transit Low Roof, Curbside Hinged Doors & Rear Doors Kit 60-TRLRDR Transit Low Roof, Rear Doors Kit 60-TRLSDR Transit Low Roof, Curbside Sliding Door & Rear Doors Kit 60-132 Transit Med/High Roof, Curbside Rear Door 60-133 Transit Med/High Roof, Streetside Rear Door 60-138 Transit Med/High Roof, Curbside Sliding Door 60-TRMHRDR Transit Med/High Roof, Rear Doors Kit 60-TRMHSDR Transit Med/High Roof, Curbside Sliding Door & Rear Doors Kit 60-TC14RB Transit Connect Rear Window Screen Kit (fits LWB and SWB) 60-TCS14S Transit Connect SWB Side Window Screen Kit 60-TCL14S Transit Connect LWB Side Window Screen Kit











g





- 1: CRH2 Cable Reel Holder features a durable frame, two steel shafts that holds up to a 15-1/2" diameter
- reel by 14"wide. Overall size: 19-1/8" W, 16" D, 44-7/8" H **2: KDRH2 Cable Reel Holder** holds large spools up to 16" wide and 18" in diameter. Spools nest on conveyor rollers. Includes tie-down chains with neoprene covers. Overall size: 18" W, 46" H, 18" D
- **3: WRH5 Wire Reel Holder** Five removable bars hold wire spools up to 6" in diameter. Reel Holder mounts to shelf ends or any vertical surface. Overall size: 12" W, 25" H, 4" D
- 4: End Panel Reel Holder Bar mounts between ADseries shelf end panels for easy access to spools of cable and wire.

 KDRH1426 - fits 26"shelf
 KDRH1432 - fits 32"shelf

 KDRH1444 - fits 44"shelf
 KDRH1450 - fits 50"shelf

ADRIAN STEEL

Transit Low Roof

EZ LOAD LADDER RACK BY ADRIAN STEEL

Designed with the average height person in mind, the EZ Load Ladder Rack is the most functional, easy to use grip lock style ladder rack on the market.





UP & LOCKED POSITION



LOWERED POSITION



Crossbow with T-Slot and square-head bolts.

EZ to Operate

Loading ladders just got easier! Taller cargo vans and longer ladders make it difficult to load ladders, until now. The EZ Load rack's patent pending design brings the rack down 6" towards you so you don't have to reach the roof of your van to load and unload ladders. Much closer than any comparable grip lock rack on the market today.

EZ to Adjust

Ladders come in all shapes and sizes. The EZ Load ladder rack has one common fastener versus comparable grip lock racks with different fasteners for different brackets. All you need to adjust your EZ Load Rack for your ladders is a $\frac{1}{2}$ socket.

EZ to Maintain

Corrosion Free! The all aluminum design with stainless steel fasteners allow the EZ Load to look great for years to come!

EZ to Accessorize

The new T-Slot design makes adding accessories EZ! Add a stepladder kit, conduit carrier or utility rack kit with ease!



Plastisol coated brackets and plastic contact surfaces protect ladders from excessive wear.

Transit Low Roof

NEW DESIGN OFFERS BETTER ERGONOMICS!

Cargo vans are getting taller each year and most grip lock style ladder racks do not take this factor into their design. The average height person in North America is 5'8" (according to the CDC) and the taller the cargo vans get, the harder it is to load a ladder on top of these vans. The patent pending design of the EZ Load Ladder Rack brings the ladder down 6" towards the operator. Making it easier to reach when you unload and more importantly, when the operator has to load the ladder, they no longer have to lift the ladder to the top of the cargo van reducing the risk of injury!

■ Ladder Protection – Ladders stowed on the EZ Load Ladder Rack are protected with composite plastic that keep fiberglass ladders from rubbing on the metal of the ladder rack. This prolongs the life of your fiberglass ladders.

■ Safe Ladder Transportation – No bungee cords needed. Four brackets secure the ladder tightly in place during transportation. Proper adjustment should take place when you first load your ladders on the EZ Load Rack.

Ladder Security – Ladders can be secured against theft with an optional padlock.

■ The EZ Load Ladder Rack accommodates 32' extension ladders and 10'-12' step ladders. Shorter ladders can be accommodated with the optional step ladder kit.

■ The EZ Load Ladder Rack utilizes the factory attachment points in the Transit roof. No drilling needed! EZ Load available for Low Roof Transit models only.




Pull to release the handle, swing out and down to lower ladder.



LOW ROOF

MODEL	DESCRIPTION
61-EZFTC	EZ Load Single, Low Roof, Curbside
61-EZFTS	EZ Load Single, Low Roof, Streetside
63-EZFT	EZ Load Double, Low Roof Transit
64-EZFT	EZ Load SLK Combo, Low Roof Transit
LR64EZCFT	EZ Load/LoadsRite Combo, Low Roof
68-EZLCV	Step Ladder Kit
65-EZ	Utility Rack Add-on Kit
LR6200WSF	LoadsRite Add-on Kit (streetside)*
LR6200WCF	LoadsRite Add-on Kit (curbside)*
70-1EZ	4" PVC Conduit Kit
70-2EZ	6" PVC Conduit Kit
80-1EZ	10' Aluminum Conduit Carrier
80-2EZ	12' Aluminum Conduit Carrier

*Order with BAGLR64EZ




Lift ladder off the rear bracket and lower ladder to the ground, resting the top of the ladder on the front bracket.

Transit Low & Medium Roof

LOADING LADDERS JUST GOT DOWN RIGHT EASY.

Adrian's LOADSRITE Ladder Racks easily raise and lower to eliminate the need to climb, stretch or reach for your ladder. The unique design of the LOADSRITE presents the ladder in a diagonal position bringing it to a comfortable working height for easier loading and unloading.





LOADSRITE FEATURES & BENEFITS

- Designed to allow ladders to be loaded and unloaded one end at a time.
- Ladder clamps securely hold the ladder for transportation.
- Ladders can be padlocked for added security.
- Clamping of ladder is automatic.
- Aluminum bed frame, cast aluminum grab handle, stainless steel latch and fasteners.
- Rollers and dampers create a smooth transition to the stowed and down positions.
- The easy-reach release handle lowers toward the ground for better access (medium roof.)
- Two handed operation is required to release the ladder for safer loading and unloading.
- Plastisol clamps and plastic pads protect and extend the life of fiberglass ladders.

The LoadsRite for the MEDIUM roof Transit features a dual drop-down system that lowers the ladder even closer to you for easier loading and unloading. A RAIL KIT must be ordered to complete the medium roof LoadsRite rack.

LOADSRITE FOR TRANSIT LOW ROOF

MODEL	DESCRIPTION
LR6100FT	Single drop-down
LR6300FT	Double drop-down
LR64EZCFT	LoadsRite/EZ Load Combo Rack

LOADSRITE FOR TRANSIT MEDIUM ROOF* MODEL DESCRIPTION

MODEL	
FTLR-M61CS	Single drop-down, 130" & 148"WB, curb
FTLR-M61SS	Single drop-down, 130" & 148"WB, street
FTLR-M63	Double drop-down, 130″ & 148″WB


*NOTE: Must order the appropriate Rail Kit to complete the ladder rack.

RAIL KITS - MEDIUM ROOF TRANSIT LOADSRITE

MODEL	DESCRIPTION	
FTLRRKSWB	130"WB Rail Kit	
FTLRRKLWB	148″WB Rail Kit	

GRIP YOUR LADDERS SECURELY WITH ADRIAN'S LOCKING STYLE LADDER RACKS.

Adrian's Grip-Lock racks protect the sides and roof of your van during loading and unloading ladders. All Grip-Lock racks feature a lockable, gripping mechanism which firmly secures one or two ladders to the top of the van. Racks easily adjust for ladders of different sizes.



TRANSIT CONNECT GRIP-LOCK RACK FEATURES AND BENEFITS

- Heavy-Duty actuating arm firmly grips ladder rungs to prevent shifting of ladder on rack.
- Gripping mechanism is lockable.
- Composite extrusions on front and rear crossbows and uprights protect ladders.
- Rung grips easily adjust to accommodate different types of ladders.
- Features an all aluminum design with a natural aluminum finish.
- There are no straps to deal with, clamping of ladder is automatic.
- Accommodates 24 ft. extension ladder on the SWB and a 28 ft.* extension ladder on the LWB.
- To carry a 6 ft. step ladder on the LWB only, order 1BTCGL14.

2014 TRANSIT CONNECT GRIP-LOCK LADDER RACKS

61-TCS14	Single rack, SWB
63-TCS14	Double rack, SWB
61-TCL14	Single rack, LWB
63-TCL14	Double rack, LWB

2014 TRANSIT CONNECT 2 BAR ALUMINUM UTILITY RACK (NOT SHOWN)

2BTCS14	Utility Rack SWB
2BTCL14	Utility Rack LWB



*Note: This rack can accommodate 28 ft. extension ladders with extra length extending off the rear of the vehicle for balance. Check with local regulations regarding rear overhang of loads.

ALUMINUM UTILITY RACK FOR TRANSIT LOW ROOF



- This all aluminum rack is corrosion free! Available in white or black powder coat paint.
- The uprights are fully plastisoled to protect against wear and reduce ladder fatigue.
- Uprights feature many attachment points for securing cargo straps.
- The Rear Roller Bar eases the loading and unloading of the rack. The Rear Roller comes standard with the 2 and 3 Bar racks.
- Optional center bars support shorter lengths and provide additional support.
- Utilizes factory attachment points in roof so no drilling is needed.
- The Utility Rack rail system allows for 7 foot crossbar spacing.

LOW ROOF TRANSIT

MODEL	DESCRIPTION	COLOR
3BARRFT-B	3 Bar Utility Rack w/rear roller bar	Black
3BARRFT-W	3 Bar Utility Rack w/rear roller bar	White
2BARRFT-B	2 Bar Utility Rack w/rear roller bar	Black
2BARRFT-W	2 Bar Utility Rack w/rear roller bar	White
1BARRFT-B	1 Crossbar	Black
1BARRFT-W	1 Crossbar	White
80-1	Aluminum Conduit Carrier 10' 6"	
80-2	Aluminum Conduit Carrier 12' 6"	

Transit Low Roof





LOW ROOF ELECTRICAL & GAS APPLIANCE REPAIR PACKAGE

4319TL130 Transit 130"WB Low Roof 4319TL148 Transit 148"WB Low Roof

ITEM	MODEL	DESCRIPTION	QTY
1	AD44FP	ADseries 44" shelf unit	3
2	RK130FTS	Rail Kit for 130" WB	1
or	RK148FTS	Rail Kit for 148" WB	1
3	DV14C8	Divider kit of 8	1
4	919	Three Drawer Combo	1
5	S1M2HC2FSV	Partition with door	1
6	WRH5	Wire Reel Holder	1
7	19	Two Drawer Medium	1
8	DK4208	8" Door Kit	2
9	DC6	Drawer Component - 6"	3
10	DC12	Drawer Component - 12"	1
11	9	Four Drawer Shallow	1
12	TA1WAD	Hook Bar	1
13	BRK14EPS	End Panel Bracket	2
14	WKC1FDTS	Partition Wing Kit	1

LOW ROOF GENERAL SERVICE PACKAGE

4317TL130 Transit 130"WB Low Roof 4317TL148 Transit 148"WB Low Roof

ITEM	MODEL	DESCRIPTION	QTY
1	AD44FP	ADseries 44" shelf unit	3
2	RK130FTS	Rail Kit for 130" WB	1
or	RK148FTS	Rail Kit for 148" WB	1
3	DV14C8	Divider 8 pack	1
4	919	Three Drawer Combo	1
5	S1M2HC2FSV	Partition with door	1
6	UH50	Utility Hook	2
7	DK4208	8" Door Kit	2
8	TA1WAD	Hook Bar	1
9	19	Two Drawer Medium	1
10	DC6	Drawer Component - 6"	1
11	BRK14EPS	End Panel Bracket	1
12	WKC1FDTS	Partition Wing Kit	1






LOW ROOF PLUMBING, HEATING & A/C REPAIR PACKAGE

4318TL130 Transit 130"WB Low Roof **4318TL148** Transit 148"WB Low Roof

ITEM	MODEL	DESCRIPTION	QTY
1	AD44FP	ADseries 44" shelf unit	3
2	RK130FTS	Rail Kit for 130" WB	1
or	RK148FTS	Rail Kit for 148" WB	1
3	DV14C8	Divider 8 pack	1
4	919	Three Drawer Combo	1
5	S1M2HC2FSV	Partition with door	1
6	WTR230150	Welded Tank Rack	1
7	19	Two Drawer Medium	2
8	DC6	Drawer Component - 6"	3
9	DC12	Drawer Component - 12"	1
10	DK4208	8" Door Kit	2
11	TA1WAD	Hook Bar	1
12	RKAWTR	Tank Holder Adapter	1
13	WKC1FDTS	Partition Wing Kit	1

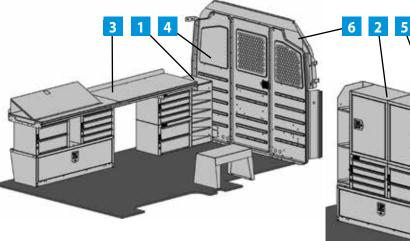




LOW ROOF LOCKSMITH PACKAGE

5274TL Transit 130"/148"WB Low Roof

ITEM	MODEL	DESCRIPTION	QTY
1	17A	Catalog File	1
2	MD506	Drawer Cabinet Module	1
3	MD608	Workbench Module	1
4	S1M2HC2FSV	Partition with door	1
5	TA1	Hook Bar	1
6	WKC1FDTS	Partition Wing Kit	1



LOW ROOF BASE SHELVING PACKAGE

5156TL130 Transit 130"WB Low Roof 5156TL148 Transit 148"WB Low Roof

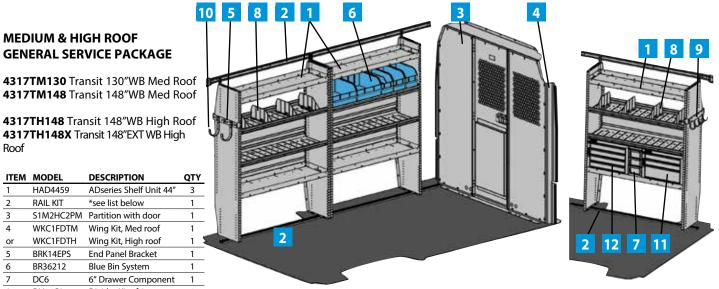
ITEM	MODEL	DESCRIPTION	QTY
1	AD44FP	ADseries 44" shelf unit	3
2	RK130FTS	Rail Kit for 130"WB	1
or	RK148FTS	Rail Kit for 148"WB	1
3	S1M2HC2FSV	Partition with door	1
4	WKC1FDTS	Partition Wing Kit	1





Transit Low Roof

Transit Medium & High Roof



4317TH148X Transit 148"EXT WB High Roof

ITEM MODEL

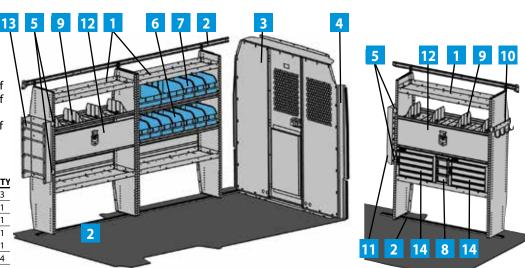
TIEN	MODEL	DESCRIPTION	QII
1	HAD4459	ADseries Shelf Unit 44"	3
2	RAIL KIT	*see list below	1
3	S1M2HC2PM	Partition with door	1
4	WKC1FDTM	Wing Kit, Med roof	1
or	WKC1FDTH	Wing Kit, High roof	1 🏹
5	BRK14EPS	End Panel Bracket	1
6	BR36212	Blue Bin System	1
7	DC6	6" Drawer Component	1
8	DV14C8	Divider Kit of 8	1
9	TA1WAD	3 Hook Bar	1
10	UH50	5" Hook	2
11	919	3 Drawer Combo	1
12	9	4 Drawer Shallow	1



4319TM130 Transit 130"WB Med Roof 4319TM148 Transit 148"WB Med Roof

4319TH148 Transit 148"WB High Roof 4319TH148X Transit 148"EXT WB High Roof

ITEM	MODEL	DESCRIPTION	QTY
1	HAD4459	ADseries Shelf Unit 44"	3
2	RAIL KIT	*see list below	1
3	S1M2HC2PM	Partition with door	1
4	WKC1FDTM	Wing Kit, Med roof	1 🚽
or	WKC1FDTH	Wing Kit, High roof	1
5	BRK14EPS	End Panel Bracket	4
6	BR76012	Blue Bin System	1
7	BR36212	Blue Bin System	1
8	DC6	6" Drawer Component	1
9	DV14C8	Divider Kit of 8	1
10	TA1WAD	3 Hook Bar	1
11	CB5	Literature Rack	1
12	DK4210	Door Kit	2
13	WRH5	Wire Reel Holder	1
14	9	4 Drawer Shallow	2



***RAIL KITS**

MODEL	DESCRIPTION
RK130FTM	130″ WB Rail Kit - Transit RWB, med roof
RK148FTM	148" WB Rail Kit - Transit LWB, med/high roof
RK148FTHE	148"EXT WB Rail Kit - Transit LWBEL, high roof

Transit Medium & High Roof

MEDIUM & HIGH ROOF PLUMBING, HEATING & A/C REPAIR PACKAGE

4318TM130 Transit 130"WB Med Roof 4318TM148 Transit 148"WB Med Roof

4318TH148 Transit 148"WB High Roof 4318TH148X Transit 148"EXT WB High Roof

ITEM	MODEL	DESCRIPTION	QTY
1	HAD4459	ADseries Shelf Unit 44"	3
2	RAIL KIT	*see list on page 22	1
3	S1M2HC2PM	Partition with door	1
4	WKC1FDTM	Wing Kit, Med roof	1
or	WKC1FDTH	Wing Kit, High roof	1
5	BRK14EPS	End Panel Bracket	2
6	BR36212	Blue Bin System	1
7	DC6	6" Drawer Component	1
8	DV14C8	Divider Kit of 8	1
9	TA1WAD	3 Hook Bar	1
10	WTR230150	Welded Tank Rack	1
11	CB5	Literature Rack	1
12	DK4210	Door Kit	1
13	RKAWTR	Tank Rack Adapter	1
14	19	2 Drawer Medium	2

MEDIUM & HIGH ROOF LOCKSMITH PACKAGE

5274TM Transit 130"/148" WB Med Roof

5274TH Transit 148"/148" EXT WB High Roof

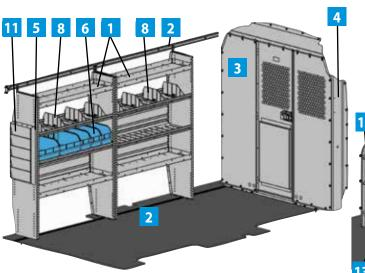
ITEM	MODEL	DESCRIPTION	QTY
1	17A	Catalog File	1
2	MD506PM	Drawer Cabinet Module	1
3	MD608PM	Workbench Module	1
4	S1M2HC2PM	Partition with door	1
5	TA1	Hook Bar	1
6	WKC1FDTM	Wing Kit, Med roof	1
or	WKC1FDTH	Wing Kit, High roof	1

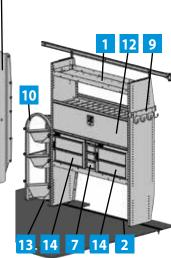
MEDIUM & HIGH ROOF BASE SHELVING PACKAGE

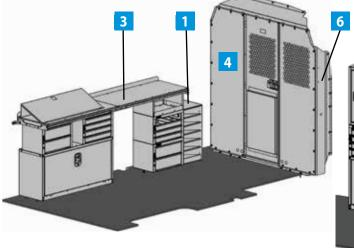
5156TM130 Transit 130"WB Med Roof 5156TM148 Transit 148"WB Med Roof


5156TH148 Transit 148"WB High Roof 5156TH148X Transit 148"EXT WB High Roof

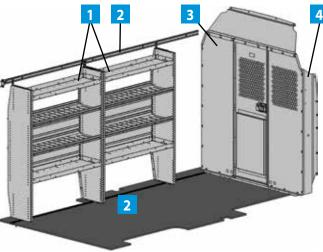
ITEM	MODEL	DESCRIPTION	QTY
1	HAD4459	ADseries Shelf Unit, 44"	3
2	Rail Kit	*see list on page 22	1
3	S1M2HC2PM	Partition with door	1
4	WKC1FDTM	Wing Kit, Med roof	1
or	WKC1FDTH	Wing Kit, High roof	1













Trade Packages

Transit Connect

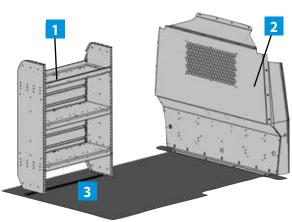


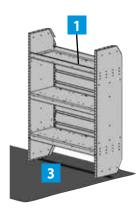


5218 COMMERCIAL SHELVING PACKAGE - LWB 2014-on Transit Connect LWB

2014	-on	ransit	Connect	LVVD
	140		DECOD	

ITE	M MODEL	DESCRIPTION	QTY
1	AD1232TC14	ADseries Shelf 32"	2
2	P2TCS14	Steel Partition	1
3	RKTC14	Rail Kit 38"	2





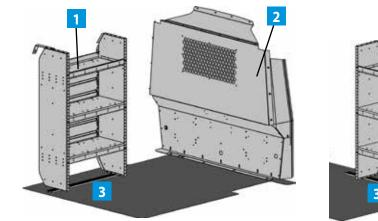


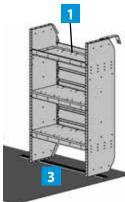


5224 COMMERCIAL SHELVING PACKAGE - SWB

2014-on Transit Connect SWB

ITEM	MODEL	DESCRIPTION	QTY
1	AD1226TC14	ADseries Shelf 26"	2
2	P2TCS14	Steel Partition	1
3	RKTC14	Rail Kit 38"	2





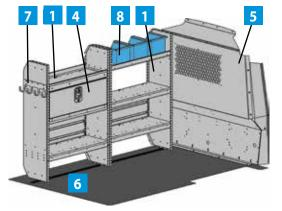
Transit Connect

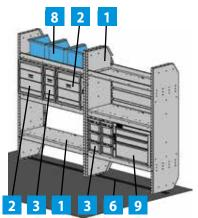




5219 GENERAL SERVICE PACKAGE - LWB 2014-on Transit Connect LWB

ITEM	MODEL	DESCRIPTION QT		
1	AD1232TC14	ADseries Shelf 32"	4	
2	DC12	Drawer Component 12"	2	
3	DC6	Drawer Component 6"	3	
4	DK32TC	Door Kit	1	
5	P2TCS14	Steel Partition	1	
6	RKDTC14	Rail Kit 70"	2	
7	TA1	Four Hook Bar	1	
8	28	Blue Bin	6	
9	919	Three Drawer Combo	1	





5

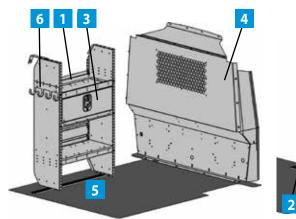
7

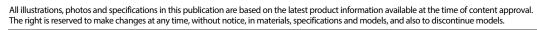




5225 GENERAL SERVICE PACKAGE - SWB 2014-on Transit Connect SWB

ITEM	MODEL	DESCRIPTION	QTY
1	AD1226TC14	ADseries Shelf 26"	2
2	DC6	Drawer Component 6"	1
3	DK26TC	Door Kit	1
4	P2TCS14	Steel Partition	1
5	RKTC14	Rail Kit 38"	2
6	TA1	Four Hook Bar	1
7	919	Three Drawer Combo	1





Trade Packages

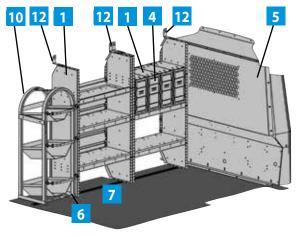
Transit Connect





5217 HVAC PACKAGE - LWB 2014-on Transit Connect LWB

ITEM	MODEL	DESCRIPTION	QTY	
1	AD1226TC14	ADseries Shelf 26"	2	
2	AD1232TC14	ADseries Shelf 32"	1	
3	DC12	Drawer Component 12"	1	
4	DC6	Drawer Component 6"	4	
5	P2TCS14	Steel Partition	1	
6	RKAWTR	Rail Kit Adapter, WTR	1	
7	RKDTC14	Rail Kit 70"	1	
8	RKTC14	Rail Kit 38"	1	
9	TA1	Four Hook Bar	2	
10	WTR130250	Welded Tank Rack	1	
11	28	Blue Bin	3	
12	46361-G	Mounting Bracket	3	
13	919	Three Drawer Combo	1	





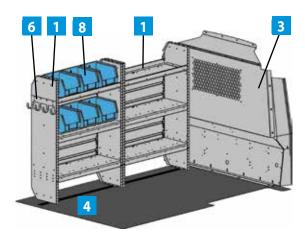


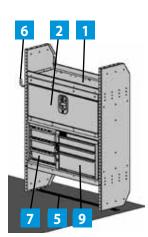
9 11 2 9



2014-on Transit Connect LWB

ITEM	MODEL	DESCRIPTION	QTY
1	AD1232TC14	ADseries Shelf 32"	3
2	DK32TC	Door Kit	1
3	P2TCS14	Steel Partition	1
4	RKDTC14	Rail Kit 70"	1
5	RKTC14	Rail Kit 38"	1
6	TA1	Four Hook Bar	2
7	DC12	Drawer Component 12"	1
8	28	Blue Bin	6
9	919	Three Drawer Combo	1







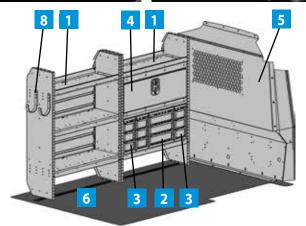
Transit Connect

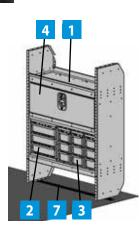




5221 TELECOM PACKAGE - LWB 2014-on Transit Connect LWB

ITEM	MODEL	DESCRIPTION	QTY
1	AD1232TC14	ADseries Shelf 32"	3
2	DC12	Drawer Component 12"	2
3	DC6	Drawer Component 6"	6
4	DK32TC	Door Kit	2
5	P2TCS14	Steel Partition	1
6	RKDTC14	Rail Kit 70"	1
7	RKTC14	Rail Kit 38"	1
8	UH50	5" Hook	2





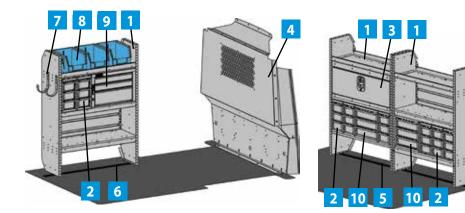




5222 PLUMBING PACKAGE - LWB

2014-on	Transit	Connect	LWB

ITEM	MODEL	DESCRIPTION	QTY
1	AD1232TC14	ADseries Shelf 32"	3
2	DC6	Drawer Component 6"	8
3	DK32TC	Door Kit	1
4	P2TCS14	Steel Partition	1
5	RKDTC14	Rail Kit 70"	1
6	RKTC14	Rail Kit 38"	1
7	UH50	5" Hook	2
8	28	Blue Bin	3
9	919	Three Drawer Combo	1
10	DC12	Drawer Component 6"	2



All illustrations, photos and specifications in this publication are based on the latest product information available at the time of content approval. The right is reserved to make changes at any time, without notice, in materials, specifications and models, and also to discontinue models.

<u>Index</u>

Partitions		
Accessories	5	
Transit	4	Blue Bins
Transit Connect	5	Cabinet Modules
Racks		Drawer Units
EZ Load	16	Files - Driver Data
Grip-Lock	20	Files - Literature
LoadsRite	18	
Utility	19	Floor Drawers
		Glass Racks
Shelving	_	Lock Box
Adjustable	7	
ADseries	6	Modules-Storage
Welded	8	Reel Holders
rade Packages - Tran	sit Low Roof	Tank Racks
Base Shelving	21	Van Accessories
Electrical & Gas	20	Window Screens
General Service	20	
Locksmith	21	Workbench Modules
PHVAC	21	
Trade Packages - Tran	sit Med & High	
Base Shelving	23	
Electrical Contractor	22	

Electrical Contractor	22
General Service	22
Locksmith	23
PHVAC	23

Trade Packages - Transit Connect

Commercial Shelving	24
Electrical Contractor	26
General Service	25
HVAC	26
Plumbing	27
Telecom	27

Index

MODEL	PAGE	DESCRIPTION
ACT3	15	Aerosol Can Tray
ACT4	15	Aerosol Can Tray
AD1226TC14	6	ADseries Shelf, Tr. Connect
AD1232TC14	6	ADseries Shelf, Tr. Connect
AD1426TC14	6	ADseries Shelf, Tr. Connect
AD1432TC14	6	ADseries Shelf, Tr. Connect
AD32FP	6	32" ADseries
AD44FP	6	44" ADseries
AD50FP	6	50"ADseries
AFD181236	13	Aluminum Floor Drawer
AFD241224	13	Aluminum Floor Drawer
AFD241236	13	Aluminum Floor Drawer
BH4	12	Binder Holder
BR36212	14	Bin System
BR76012	14	Bin System
BRK14EPS	6	End Panel Bracket
CB2	12	Two Book File
CB3	12	Three Book File
CB4	12	Utility Storage Box
CB5	12	Literature Holder
CB7	12	Literature Holder
CL1446D	10	Cabinet Locker
CL1446R	10	Cabinet Locker
CRH2	15	Cable Reel Holder
DC6	11	Drawer Component
DC12	11	Drawer Component
DDFE6HF	12	File Holder Bracket Kit
DDFEFDT	12	Driver Data File
DK26TC	6	8" Door Kit for 12" shelf
DK3008	6	8" Door Kit
DK3010	6	10" Door Kit
DK32TC	6	10" Door Kit for 12" shelf
DK4208	6	8" Door Kit
DK4210	6	10" Door Kit
DK4808	6	8" Door Kit
DK4810	6	10" Door Kit
DK532	8	32" Door Kit
DK544	8	Door Kit
DK550	8	Door Kit
DS06112V	11	Drawer System
DS36012H	11	Drawer System
DS46012	11	Drawer System
DST21	15	Door Storage Tray
DT21	15	Door Tray
DTL21	15	Door Tray Lid
DTWL21	15	Door Tray w/Lid
DV12	6	Divider 12"
DV14	6	Divider 14"
DV19	13	Divider/Stow-All
DV14C1	6	Divider/Single
DV14C8	6	Divider/8 Pack
DV44U	8	Divider/8 pack
DV44U1	8	Divider/upper
DV44U4	8	Divider/4 pack
DV44L1	8	Divider/lower
DV44L4	8	Divider/4 pack
DVJ9	13	Divider/Stow-All
DVJ19	13	Divider/Stow-All
DV9	13	Divider/Stow-All

MODEL	PAGE	DESCRIPTION
FTLR-H61	18	LoadsRite single, med roof
FTLR-H63	18	LoadsRite dbl, med roof
FTLRRKLWB	18	LoadsRite Rail Kit 148"
FTLRRKSWB	18	LoadsRite Rail Kit 130"
HAD3259	7	32" HAD Shelving
HAD4459	7	44" HAD Shelving
HAD5059	7	50" HAD Shelving
HD3259	7	32" HD Shelving
HD4459	7	44" HD Shelving
HD5059	7	50" HD Shelving
KDRH1426	15	End Panel Reel Holder
KDRH1432	15	End Panel Reel Holder
KDRH1444	15	End Panel Reel Holder
KDRH1450	15	End Panel Reel Holder
KDRH2	15	Reel Holder
LKB1	12	Aluminum Lock Box
 LR6100FT	18	LoadsRite single
LR6200WCF	17	LoadsRite Add-on Kit CS
LR6200WSF	17	LoadsRite Add-on Kit SS
LR6300FT	18	LoadsRite double
LR64EZCFT	17,18	EZLoad/LoadsRite combo
MD506	9	Module, Drawer Cabinet
MD500 MD507	9	Module, Drawer Rack
-	9	
MD508	9	Module, Workbench
MD509		Module, Workbench
MD534	9	Module, Drawer Rack
MD608	9	Module, Workbench
PA5-1	5	Plexiglas Panel
PA5-2	5	Plexiglas Panel
PA5-SPR	5	Plexiglas Kit
PA7	5	Reflector Flare Kit
PA8	5	Fire Extinguisher
PA9	5	First Aid Tray
PA10	5	Practice Holder
PDK1	5	Partition Door Kit, low roof
PDK2	5	Partition Door Kit, med/high
P2TCFW14	5	Wire Partition, Tr. Connect
P2TCS14	5	Steel Partition, Tr. Connect
RKA1	6	Rail Kit Adapter
RKA3	6	Rail Kit Adapter
RKA4	6	Rail Kit Adapter
RKABRK1	6	Rail Kit Adapter
RKABRK2	6	Rail Kit Adapter
RKAWTR	6	Rail Kit Adapter
RKA919	6	Rail Kit Adapter
RKDTC14	6	Long Rail Kit, Tr. Connect
RKTC14	6	Short Rail Kit, Tr. Connect
RK130FTM	6, 22	Rail Kit 130" med roof
RK130FTS	6	Rail Kit 130" low roof
RK148FTHE	6, 22	Rail Kit 148"EXT, high roof
RK148FTM	6, 22	Rail Kit 148" med roof
RK148FTS	6	Rail Kit 148" low roof
S1M1C1FSV	4	Partition, low roof
S1M1C1PM	4	Partition, med/high roof
	4	
S1M1HC1PM	4	Partition, low roof
S1M1HC1PM		Partition, med/high roof
S1M2C1FSV	4	Partition, low roof
S1M2HC1FSV	4	Partition, low roof
S1M2C2FSV	4	Partition, low roof

MODEL	PAGE	DESCRIPTION
S1M2C2PM	4	Partition, med/high roof
S1M2HC2FSV	4	Partition, low roof
S1M2HC2PM	4	Partition, med/high roof
S2M2C2FSV	4	Partition, low roof
S2M2HC2FSV	4	Partition, low roof
SA-10	13	Stow-All/Single/Deep
SA-20	13	Stow-All/Double/Deep
SA-40	13	Stow-All/Quad/Deep
SAJ-10	13	Stow-All/Sgl/Shallow
SAJ-20	13	Stow-All/Dbl/Shallow
SAJ-30	13	Stow-All/Triple/Shallow
SAJ-40	13	Stow-All/Quad/Shallow
SBIN060614	14	6" Plastic Bin
SBIN120614	14	12" Plastic Bin
SBINDIV	14	Plastic Bin Divider
SF11218DC	8	DC Unit Shelf
SF11224DC	8	DC Unit Shelf
SF11236DC	8	DC Unit Shelf
SPT-4	11	SP Tote/Combo
SPT-4P	11	SP Tote/Poly
SPT-4S	11	SP Tote/Steel
SPT-S	11	SPT Steel Tray
SPT-P	11	SPT Poly Tote
SRAILAD26	14	Bin Retention Rail 26"
SRAILAD32	14	Bin Retention Rail 32"
SRAILAD44	14	Bin Retention Rail 44"
SRAILAD50	14	Bin Retention Rail 50"
STP12G	15	Paint, Gray
STP12W	15	Paint, White
STP12B	15	Paint, Black
TA1	5,15	Hook Bar
TA2	15	Hard Hat Holder
TA18	10	Propane Tank Cab.
TA19	10	CO2 Tank Cabinet
TA20	10	Mapp Gas Cabinet
TH30	5	Freon Tank Holder
TH50	5	Freon Tank Holder
ТК10	13	Traction Kit
TK20	13	Traction Kit
TK30	13	Traction Kit
TK40	13	Traction Kit
UH10	15	Utility Hook
UH25	15	Utility Hook
UH50	15	Utility Hook
VMA36	15	Vise Mount Assm.
WKC1FDTH	4	Wing Kit, Transit high roof
WKC1FDTH WKC1FDTM	4	Wing Kit, Transit night of
WKC1FDTM WKC1FDTS	4	Wing Kit, Transit low roof
WRH5	15	Wire Reel Holder
WTR130250	14	Tank Rack
WTR130250 WTR230150	14	Tank Rack
WTR230150 WTR330	14	Tank Rack
WTR350	14	Tank Rack
WTR350 WTR430	14	Tank Rack
WTRTRAY	14	
	14	Top Tray Cabinet
1 1A	10	Shelf
	10	1 Crossbar, black
1BARRFT-B	19	
1BARRFT-W	12	1 Crossbar, white

Index

MODEL	PAGE	DESCRIPTION
2	11	Drawer Unit
2BARRFT-B	19	2-Bar Utility Rack, black
2BARRFT-W	19	2-Bar Utility Rack, white
2BTCL14	19	Utility Rack, TC LWB
2BTCS14	19	Utility Rack, TC SWB
3BARRFT-B	19	3-Bar Utility Rack, black
3BARRFT-W	19	3-Bar Utility Rack, white
4A	15	Parts Tray
4B	15	Parts Tray
8	11	Drawer Unit
9	11	Drawer Unit
12	10	Cabinet
12A	10	End Panel
14	15	Step Stool
17A	12	Catalog File
19	11	Drawer Unit
25	11	Divider/#2
26	11	Divider/#8
27	11	Divider/#19
28	8	Plastic Blue Bin
40	10	Wheelhouse Bin
40 43	10	Catalog File
43 60-132	12	Window Screen
60-133	15	Window Screen
	15	Transit LR, CS Rear Door
60-134		,
60-135	15 15	Transit LR SS Rear Door
60-138		Transit CS Sliding Door
60-140	15	Transit CS Hinged 60 Door
60-141	15	Transit CS Hinged 40 Door
60-TC14RB	15	Window Screen Kit Tr. Conn.
60-TCL145	15	Window Screen Kit Tr. Conn.
60-TCS145	15	Window Screen Kit Tr. Conn.
60-TRLHDRD	15	Window Screen
60-TRLRDR	15	Window Screen Kit, Transit
60-TRLSDR	15	Window Screen Kit, Transit Window Screen
60-TRMHRDR 60-TRMHSDR	15	
	15	Window Screen
61-EZFTC	17	EZLoad, single CS
61-EZFTS	17	EZLoad, single SS
61-TCL14	19	Single Grip-Lock, TC LWB
61-TCS14	19	Single Grip-Lock, TC SWB
63-EZFT	17	EZLoad double
63-TCL14	19	Double Grip-Lock, TC LWB
63-TCS14	19	Double Grip-Lock, TC SWB
64-EZFT	17	EZLoad combo
65-EZ	17	Utility Rack Add-on Kit
68-EZLCV	17	Step Ladder Kit
70-1EZ	17	PVC Conduit Kit
70-2EZ	17	PVC Conduit Kit
80-1	19	Conduit Carrier
80-1EZ	17	Alum. Conduit Carrier
80-2	19	Conduit Carrier
80-2EZ	17	Alum. Conduit Carrier
919	11	Drawer Unit
4317TH148	22	Gen Svc. Pkg, 148" high roof
4317TH148X	22	Gen Svc. Pkg, 148"ext high roof
4317TL130	20	Gen Svc. Pkg, 130" low roof
4317TL148	20	Gen Svc. Pkg, 148" low roof
4317TM130	22	Gen Svc. Pkg, 130" med roof

MODEL	PAGE	DESCRIPTION
4317TM148	22	Gen Svc. Pkg, 148" med roof
4318TH148	23	PHVAC Pkg, 148" high roof
4318TH148X	23	PHVAC Pkg, 148"ext high roof
4318TL130	21	PHVAC Pkg, 130" low roof
4318TL148	21	PHVAC Pkg, 148" low roof
4318TM130	23	PHVAC Pkg, 130" med roof
4318TM148	23	PHVAC Pkg, 148" med roof
4319TH148	22	Elect. Pkg, 148" high roof
4319TH148X	22	Elect. Pkg, 148"ext high roof
4319TL130	20	Elect Pkg, 130" low roof
4319TL148	20	Elect Pkg, 148" low roof
4319TM130	22	Elect Pkg, 130" med roof
4319TM148	22	Elect Pkg, 148" med roof
4432	8	32" Welded Cabinet
4442	8	42" Welded Cabinet
4450	8	50" Welded Cabinet
5156TH148	23	Base Pkg, 148" high roof
5156TH148X	23	Base Pkg, 148"ext high roof
5156TL130	21	Base Pkg, 130" low roof
5156TL148	21	Base Pkg, 148" low roof
5156TM130	23	Base Pkg, 130" med roof
5156TM148	23	Base Pkg, 148" med roof
5217	26	HVAC Pkg TC LWB
5218	24	Shelving Pkg TC LWB
5219	25	Gen Svc Pkg TC LWB
5220	26	Electrical Pkg TC LWB
5221	27	Telecom Pkg TC LWB
5222	27	Plumbing Pkg TC LWB
5224	24	Shelving Pkg TC SWB
5225	25	Gen Svc Pkg TC SWB
5274TH	23	Lock. Pkg, high roof
5274TL	21	Lock. Pkg, low roof
5274TM	23	Locksmith Pkg, med roof
35325-G	6	32" ADseries Shelf
35327-G	6	44" ADseries Shelf
35328-G	6	50" ADseries Shelf
45047	14	Burco glass rack

ADRIAN STEEL COMPANY



QUALITY

- Our products are durable and reliable. Warranty claims are less than 1% of sales.
- Our warranty covers our products for three years or 36,000 miles.

INNOVATIVE PRODUCTS WITH FEATURES THAT MATTER

- Drawers that stay closed while in transit.
- ADseries truly adjustable shelving platform.
- LoadsRite and EZ Load ladder racks that load and unload the safe and right way.
- Interior ladder storage.
- Plug and Play accessories.
- Anti-slam drawer latches, and much more!

COMMITMENT

At Adrian Steel, we are committed to you beyond the upfit!

- A dedicated Customer Care Team at corporate headquarters.
- A network of highly qualified distributors to support you locally.
- Our commitment to provide the best cargo management solutions in North America.

EXPERIENCE

- **Over One Million vans upfitted**, and counting! It's a fact that an organized vehicle increases work flow efficiencies and reduces inventory damages.
- Recognized as a National Truck Equipment Association MVP.

SERVICE

- Adrian Steel Products can be purchased throughout North America at authorized Adrian Steel distributors.
- Adrian Steel Customer Service Representatives are available M-F, 8am 5pm EST at 1-800-677-2726.
- E-mail us at info@adriansteel.com with questions, comments and feedback.
- Visit AdrianSteel.com for the most up-to-date product information, distributor locator, product catalogs, videos and more.

PROUDLY DISTRIBUTED BY:



906 James Street Adrian, Michigan 49221-3996 517-265-6194 Fax: 517-265-5834 Toll Free **800-677-2726** adriansteel.com info@adriansteel.com



